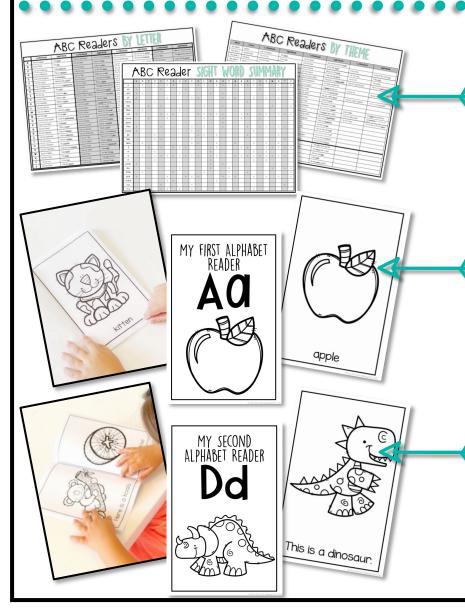


ABC READERS: TABLE OF CONTENTS

What's Included?	3-4
Planning Spreadsheets	5-9
How to Prep Readers	<u>0</u>
Teaching Suggestions	
Extension Ideas	
Letter A Readers	<u> 3-52</u>
Letter B Readers	
Letter C Readers	<u>93-132</u>
Letter D Readers	<u>133-172</u>
Letter E Readers	
Letter F Readers	<u>2 3-252</u>
Letter G Readers	
Letter H Readers	<u>293-332</u>
Letter I Readers	<u>333-372</u>
Letter J Readers	<u></u>
Letter K Readers	<u>413-452</u>
Letter L Readers	<u>453-492</u>
Letter M Readers	<u></u>
Letter N Readers	<u>533-572</u>
Letter O Readers	<u>573-6 2</u>
Letter P Readers	
Letter Q Readers	<u>653-692</u>
Letter R Readers	<u>693-732</u>
Letter S Readers	<u>733-772</u>
Letter T Readers	
Letter U Readers	
Letter V Readers	<u>853-892</u>
Letter W Readers	<u></u>
Letter X Readers	<u></u>
Letter Y Readers	<u>973-1012</u>
Letter Z Readers	<u>1013-1052</u>



ABC READERS: WHAT'S INCLUDED?



PLANNING SPREADSHEETS

- One page listing each of the readers included organized by letter.
- Two pages listing each of the readers included organized by theme.
- Two pages listing all of the pre primer sight words and which readers they are included in.

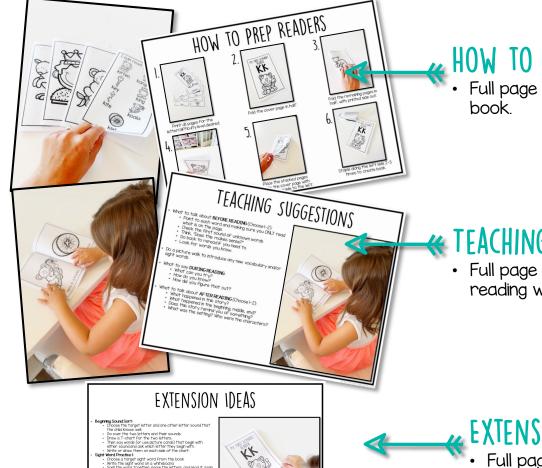
FIRST ALPHABET READERS

- Four alphabet reader options for each letter of the alphabet.
- The first readers include one word per page, each beginning with the target letter.
- The first word in each reader matches a different preschool theme.

SECOND ALPHABET READERS

- Four alphabet reader options for each letter of the alphabet.
- The second readers include one simple sentence per page, each containing 2-8 words.
- The sight words in each reader come from the Dolch pre-primer sight word list.

ABC READERS: WHAT'S INCLUDED?



HOW TO PREP READERS

Full page with photos showing how to assemble each

« TEACHING IDEAS

• Full page of ideas for teaching before, during, and after reading with either level of readers.

w EXTENSION IDEAS

• Full page of ideas for additional literacy development and practice.

ABC Readers By LETTER

	Letter/Sound	Sight Words	Letter/Sound	Sight Words	Letter/Sound	Sight Words	Letter/Sound	Sight Words		
Α	A is for Apple	The apple.	A is for Astronaut	Look at the funny astronaut.	A is for Airplane	Can you find an airplane?	A is for Alice	Alice can run, jump and play.		
В	B is for Ball	The ball	B is for Bear	Here is a <u>bear</u>	B is for Butterflies	We see a little butterfly.	B is for Bike	The <u>bike</u> is blue and red.		
С	C is for Christmas	I see <u>Christmas</u> .	C is for Cake	I like my <u>cake</u> .	C is for Carnival	Come see the <u>carnival</u> .	C is for Carrot	I see one big <u>carrot</u> .		
D	D is for Dinosaurs	This is a <u>dinosaur</u> .	D is for Desk	Is it in the <u>desk</u> ?	D is for Doctor	The <u>doctor</u> said, "Help!"	D is for Dragonfly	Go away, dragonfly!		
E	E is for Emergency	An emergency.	E is for Egg	Where is my <u>egg</u> ?	E is for Elephant	I see one big <u>elephant</u> .	E is for Elf	Can you help me find the <u>elf</u> ?		
F	F is for Forest	Where is the <u>forest</u> ?	F is for Farm	Come see the <u>farm</u> .	F is for Flag	Look at my <u>flag</u> .	F is for Fire	We can make a <u>fire</u> .		
G	G is for Gingerbread	I can make a gingerbread.man.	G is for Guitar	This is a guitar.	G is for Ghost	We see a little ghost.	G is for Garden	I love gardens.		
н	H is for Hand	The <u>hand</u> .	H is for Hat	The <u>hat</u> is blue and red.	H is for Hockey Stick	This is not my hockey stick.	H is for Hedgehog.	I like my hedgehog.		
I	I is for Ice	I see the <u>igloo</u> .	I is for Insects	Where is the insect?	I is for Ill	You look ill.	I is for Iguana	This is an iguana.		
J	J is for Jobs	Here is a j <u>ob</u> .	J is for Jack o' lantern	Look at the funny jack o lantern.	J is for Jellyfish	Help me find my jellyfish.	J is for Jaguar	Where is the yellow jaguar?		
К	K is for Kitten	Here is a kitten.	K is for Kings	Here is a <u>king</u> .	K is for Killer Whale	The kille <u>r whale</u> can go up.	K is for Kid	Look at the funny <u>kid</u> .		
L	L is for Leaves	A <u>leaf</u> .	L is for Ladder	A ladder can go up.	L is for Leprechaun	We see a little leprechaun.	L is for Lily Pad	Come find two big lily pads.		
М	M is for Mittens	I see the mitten.	M is for Moon	I like the <u>moon</u> .	M is for Mail Carrier	The mail.carrier.can run, jump, and play.	M is for Mayflower	Is it in the <u>Mayflower</u> ?		
Ν	N is for Night	This is night.	N is for Nurse	We go to the <u>nurse</u> .	N is for Nose	Here is one <u>nose</u> .	N is for Net	I can make a <u>net</u>		
0	0 is for Outer Space	Look at <u>outer space</u> .	0 is for Ocean	Come see the <u>ocean</u> .	0 is for Ornament	Can you find a big ornament?	0 is for Old Woman	The old woman jumps up and down.		
р	P is for Pumpkin	A pumpkin.	P is for Pirate	Look at the pirate.	P is for Pond	We see a little pond.	P is for Penguin	The penguin likes to play.		
Q	Q is for Queen	This is a queen.	Q is for Quarter	Here is a quarter	Q is for Quarterback	Where is the quarterback?	Q is for Quail	Look at the quail.		
R	R is for Reindeer	This is a reindeer.	R is for Robots	This is a robot.	R is for Recycle	I can recycle.	R is for Rainforest	Come see the <u>rainforest</u> .		
S	S is for Superhero	I see a superhero.	S is for Shamrock	Where is the shamrock?	S is for Scarecrow	Go away, scarecrow!	S is for Seed	Can you find three little seeds?		
Т	T is for Turkey	Here is a <u>turkey</u> .	T is for T-Rex	This is not my <u>T-Rex</u> .	T is for Treasure	Is it in the treasure chest?	T is for Teddy Bear	Look at the funny teddy bear.		
U	U is for Umbrella	An umbrella.	U is for Unicorn	This is a <u>unicorn</u> .	U is for Unicycle	We can find the <u>unicycle</u> .	U is for USA	Come to the <u>USA</u> .		
V	V is for Valentines	Look at the valentine.	V is for Vane	I see one weathervane.	V is for Vase	Is it in the <u>vase</u> ?	V is for Vixen	Can you help find <u>Vixen</u> ?		
W	W is for Winter	I see <u>winter</u> .	W is for White	I like <u>white</u> .	W is for Wheel	Is this <u>wheel</u> yellow?	W is for World	The world is <u>big</u> .		
Х	X is for X Ray	The x-ray.	X is for Fox	Go find the <u>fox</u> .	X is for Mix	Look, I can <u>mix</u> !	X is for Ax	Here is an <u>ax</u> .		
Y	Y is for You	I love <u>you</u> .	Y is for Yolk	The <u>yolk</u> is yellow.	Y is for Yams	Can you help me find the <u>yams</u> ?	Y is for Yoga	I like <u>yoga</u> .		
Z	Z is for Zoom	This car zooms.	Z is for Zoo	I can see a <u>zoo</u> .	Z is for Zigzag	Look at the one zig zag.	Z is for Zinnia	I like the little zinnia		



WEEK	Theme	Letter/Sound	Sight Words	Letter/Sound	Sight Words	Letter/Sound	Sight Words
Sep. Week I	Apples	A is for Apples	The <u>apple</u> .	S is for Seed	Can you find three little <u>seeds</u> ?		
Sep. Week 2	All About Me	Y is for You	I love <u>you</u> .	D is for Desk	Is it in the <u>desk</u> ?	K is for Kid	Look at the funny <u>kid</u> .
Sep. Week 3	My Body	X is for X Ray	The <u>x-ray</u>	N is for Nurse	We go to the <u>nurse</u> .	Y is for Yoga	I like yoga
Sep. Week 4	Healthy Habits	H is for Hand	The <u>hand</u> .	C is for Carrot	I see one big <u>carrot</u>	I is for Ill	You look ill.
•Optional•	Sports	B is for Ball	The ball	H is for Hockey Stick	This is not my hockey stick.	Q is for Quarterback	Where is the quarterback?
Oct. Week I	Fall	L is for Leaves	A leaf.	S is for Scarecrow	Go away, scarecrow!		
Oct. Week 2	Fire Safety	E is for Emergency	An emergency.	L is for Ladder	A ladder can go up.	X is for Ax	Here is an <u>ax</u> .
Oct. Week 3	Weather	U is for Umbrella	An umbrella.	V is for Vane	I see one weathervane.		
Oct. Week 4	Halloween	P is for Pumpkin	A pumpkin.	G is for Ghost	We see a little <u>ghost</u>	J is for Jack o' lantern	Look at the funny jack o lantern.
Optional	Nocturnal Animals	N is for Night	This is night.	M is for Moon	I like the <u>moon</u> .		
Nov. Week I	Dinosaurs	D is for Dinosaurs	This is a dinosaur.	T is for T-Rex	This is not my <u>I-Rex</u>		
Nov. Week 2	Transportation	Z is for Zoom	This car <u>zooms</u> .	A is for Airplane	Can you find an <u>airplane</u> ?	B is for Bike	The <u>bike</u> is blue and red.
Nov. Week 3	Community	J is for Jobs	Here is a job.	D is for Doctor	The <u>doctor</u> said, "Help!"	M is for Mail Carrier	The <u>mail carrier</u> can run, jump, and play.
Nov. Week 4	Thanksgiving	T is for Turkey	Here is a <u>turkey</u> .	M is for Mayflower	Is it in the <u>Mayflower</u> ?	Y is for Yams	Can you help me find the <u>yams</u> ?
Optional	Pets	K is for Kitten	Here is a <u>kitten</u> .	H is for Hedgehog.	I like my hedgehog.		
Dec. Week I	Gingerbread	G is for Gingerbread	I can make a gingerbread man.	X is for Fox	Go find the <u>fox</u> .		
Dec. Week 2	Reindeer	R is for Reindeer	This is a <u>reindeer</u> .	V is for Vixen	Can you help find <u>Vixen</u> ?		
Dec. Week 3	Christmas	C is for Christmas	I see Christmas.	E is for Elf	Can you help me find the elf:		
Dec. Week 4	Christmas	M is for Mittens	I see the mitten	0 is for Ornament	Can you find a big ornament?		
Optional	Superheroes	S is for Superhero	I see a superhero.	Z is for Zigzag	Look at the one zig zag.		
Jan. Week I	Winter	W is for Winter	I see <u>winter.</u>	H is for hat	The hat is blue and red.		
Jan. Week 2	Penguins	I is for Ice	I see the igloo.	P is for Penguin	The <u>penguin</u> likes to play.		
Jan. Week 3	Five Senses	F is for Five Senses	-	N is for Nose	Here is one <u>nose</u> .		
Jan. Week 4	Polar Bears	B is for Bear	Here is a <u>bear</u> .	W is for White	I like <u>white</u> .		
Optional	Robots	R is for Robots	This is a <u>robot</u> .	W is for Wheel	Is this <u>wheel</u> yellow?		





WEEK	Theme	Letter/Sound	Sight Words	Letter/Sound	Sight Words	Letter/Sound	Sight Words
Feb. Week I	Fairy Tales	Q is for Queen	This is a <u>queen</u> .	A is for Alice	Alice can run, jump and play.		
Feb. Week 2	Fairy Tales	K is for Kings	Here is a <u>king</u> .	U is for Unicorn	This is a unicorn.		
Feb. Week 3	Valentines	V is for Valentines	Look at the valentine.	T is for Teddy Bear	Look at the funny teddy bear.		
Feb. Week 4	Space	0 is for Outer Space	Look at outer space.	A is for Astronaut	Look at the funny <u>astronaut</u> .		
Optional	Pirates	P is for Pirate	Look at the <u>pirate</u> .	T is for Treasure	Is it in the treasure chest?		
Mar. Week I	Plants	N is for Nature	-	G is for Garden	I love gardens.	V is for Vase	Is it in the vase?
Mar. Week 2	Insects	I is for Insects	Where is the <u>insect</u> ?	D is for Dragonfly	Go away, dragonfly!		
Mar. Week 3	St. Patrick's	S is for Shamrock	Where is the shamrock?	L is for Leprechaun	We see a little leprechaun.		
Mar. Week 4	Easter	E is for Egg	Where is my egg?	Y is for Yolk	The yolk is yellow.		
Optional	Camping	F is for Forest	Where is the <u>forest</u> ?	F is for Fire	We can make a <u>fire</u> .	G is for guitar	This is a <u>guitar</u> .
Apr. Week I	Frogs	P is for Pond	We see a little pond.	L is for Lily Pad	Come find two big lily pads.		
Apr. Week 2	Butterflies	B is for Butterflies	We see a little butterfly.	N is for Net	I can make a <u>net</u> .		
Apr. Week 3	Earth Day	R is for Recycle	I can recycle.	W is for World	The world is big.	Z is for Zinnia	I like the little zinnia
Apr. Week 4	Zoo	Z is for Zoo	I can see a <u>zoo</u> .	B is for Bear	Here is a <u>bear</u> .	E is for Elephant	I see one big elephant.
Optional	Birthday	C is for Cake	I like my <u>cake</u>	X is for Mix	Look, I can <u>mix</u> !		
May Week I	Rainforest	R is for Rainforest	Come see the rainforest.	I is for Iguana	This is an i <u>guana</u> .	J is for Jaguar	Where is the yellow jaguar?
May Week 2	Farm	F is for Farm	Come see the <u>farm</u> .	Q is for Quail	Look at the <u>quail</u>		
May Week 3	Ocean	0 is for Ocean	Come see the <u>ocean</u>	J is for Jellyfish	Help me find my jellyfish.	K is for Killer Whale	The killer whale can go up.
May Week 4	Carnival	C is for Carnival	Come see the carnival.	U is for Unicycle	We can find the unicycle.		
Optional	Patriotic	F is for Flag	Look at my <u>Elag</u>	Q is for Quarter	Here is a quarter	U is for USA	Come to the USA.

ABC Reader											S	SIGHT WORD SUMM							ļ	ARY						
	Α	В	С	D	E	F	G	н	I	J	к	L	м	N	0	Р	Q	R	S	т	υ	V	w	X	Y	Z
a		Х		х		Х	Х			Х	Х	х		Х	X	x	х	Х	Х	Х	Х			X		Х
an	Х				Х				×												Х			×		
and	Х	Х						Х					Х		x											
at	Х					Х				Х	х				x	х	х			Х		X		×		х
away				Х															Х							
big			Х		Х							х			x								Х			х
blue		х						Х																		
can	Х				Х	Х	Х				×	х	Х	Х	×			х	Х		Х	×		×	×	х
come			Х			Х						х			×			х			Х					
down															×											
find	Х				Х					Х		х			×				Х		Х	×		×	Х	
funny	Х									Х	х									Х						
go				Х							х	Х		Х					Х					X		
help				Х	Х					х															Х	
here		Х								Х	Х			Х			х			Х		×		×		
I			Х		Х		Х	Х	×				Х	Х				Х	Х			×	Х	×	Х	Х
in				Х									Х							Х		×				
is		Х		Х	Х	Х	Х	Х	Х	Х	Х		Х	Х			Х	Х	Х	Х	Х	X	Х	X	X	
i†				Х									Х							Х		X				
jump	Х												Х		X											
like			Х					Х					Х			X							Х		X	×
little		Х					Х					Х				X			Х							X
look	Х					Х			Х	Х	Х				Х	X	Х			Х		X		X		×
make						Х	Х							Х												
me					Х					Х															X	
my			Х		Х	Х		Х		Х										Х						


	ABC Reader SIGHT WORD SUMMARY																									
	A	В	С	D	E	F	G	н	I	J	К	L	м	N	0	р	Q	R	S	Т	U	v	W	x	Y	Z
not								×												Х						
one			×		х									Х								×				х
play	Х												Х			×										
red		Х						×																		
run	Х												Х													
said				х																						
see		Х	х		х	×	Х		х			Х	Х		Х	Х		Х	Х		Х	×	Х			Х
the	Х	х	Х	х	х	×		×	х	х	Х		Х	Х	Х	х	Х	Х	Х	Х	х	×	Х	×	Х	Х
this				х			х	×	х					Х			Х	Х		Х	х		Х			Х
three			х																Х			×				Х
to														Х		Х					Х					
two			х									Х										×				Х
ир											Х	Х			Х											
we		х				×	Х					х		Х		Х					×					
where					×	×			×	Х							Х		Х							
yellow										х													х		х	
you	Х				х				×						Х				х			×			Х	








© Mrs. Plemons' Kindergarten 2023












[©] Mrs. Plemons' Kindergarten 2023







[©] Mrs. Plemons' Kindergarten 2023











© Mrs. Plemons' Kindergarten 2023











I can read "K" words. kangaroo kitten key king kite koala kiwi

more products you may like FULL YEAR EARLY LEARNING CURRICULUM



(Click each image 10 see more)

THANK YOU!

Thanks so much for downloading this resource! I truly appreciate it and hope it is exactly what you were looking for! Remember to leave feedback to earn credits towards future products. Please contact me with questions/concerns. jessica@mrsplemonskindergarten.com

TERMS OF USE



This resource is for single classroom use only. Sharing or reselling is not permitted without prior permission from the author. Copying any or all of this resource and uploading it to the internet or file sharing servers of any kind (including but not limited to classroom websites), is a violation of the Digital Millennium Copyright Act (DMCA). © Mrs. Plemons' Kindergarten by Jessica Plemons

LET'S CONNECT

Click the icons below for more products, freebies and ideas for your classroom! NEWSLETTER

Click the link below to sign up for the latest news from Mrs. Plemons' Kindergarten including EXCLUSIVE freebies, ideas, activities, and more!



FONTS & GRAPHICS

Thank you to these artists for creating the beautiful fonts & graphics used in this product!





